Causal Interaction

Kosuke Imai

Princeton University

Joint work with Naoki Egami (University of Tokyo)

Experiments in Governance and Politics Conference
University of California, Los Angeles
February 20, 2015

Interaction and Causal Heterogeneity

- Heterogenous treatment effects:
 - Moderation
 - How do treatment effects vary across individuals?
 - Who benefits from (or is harmed by) the treatment?
 - Interaction between treatment and pre-treatment covariates
 - Causal interaction
 - What aspects of a treatment are responsible for causal effects?
 - What combination of treatments is most efficacious?
 - Interaction between treatment variables
 - Individualized treatment regimes
 - What combination of treatments is optimal for a given individual?
- The focus of this talk: causal interaction

Two Interpretations of Causal Interaction

Conditional effect interpretation:

- Does the effect of one treatment change as we vary the value of another treatment?
- Does the effect of being black change depending on whether an applicant is male or female?
- Useful for testing moderation among treatments

Interactive effect interpretation:

- Does a combination of treatments induce an *additional effect* beyond the sum of separate effects attributable to each treatment?
- Does being a black female induce an additional effect beyond the effect of being black and that of being female?
- Useful for finding efficacious treatment combinations in high dimension

An Illustration in the 2×2 Case

- Two binary treatments: A and B
- Potential outcomes: Y(a, b) where $a, b \in \{0, 1\}$
- Conditional effect interpretation:

$$\underbrace{[Y(1,1)-Y(0,1)]}_{\text{effect of }A\text{ when }B=1} - \underbrace{[Y(1,0)-Y(0,0)]}_{\text{effect of }A\text{ when }B=0}$$

Interactive effect interpretation:

$$\underbrace{[Y(1,1)-Y(0,0)]}_{\text{effect of }A \text{ and }B} - \underbrace{[Y(1,0)-Y(0,0)]}_{\text{effect of }A \text{ when }B=0} - \underbrace{[Y(0,1)-Y(0,0)]}_{\text{effect of }B \text{ when }A=0}$$

- The same quantity but two different interpretations
- The interactive interpretation requires the specification of the baseline condition: (A, B) = (0, 0) in this example

Causal Interaction in High Dimension

- ullet In the 2 imes 2 case, computing all four average potential outcomes gives a complete picture
- The dimensionality rapidly increases as the number of levels and treatments increase:
 - 3 trichotomous treatments: $3^3 = 27$
 - 4 treatments with each having 4 levels: $4^4 = 256$
- A motivating example: Conjoint analysis (Hainmueller et al. 2014)
 - survey experiments to measure immigration preferences
 - a representative sample of 1,396 American adults
 - gender², education⁷, origin¹⁰, experience⁴, plan⁴, language⁴, profession¹¹, application reason³, prior trips⁵
 - Over 1 million treatment combinations
 - What combinations of profiles characterize (un)preferred immigrants?
- We focus on the interactive interpretation in high dimension

Difficulty of the Conventional Approach

- Lack of invariance to the baseline condition
- Inference depends on the choice of baseline condition
- 3 × 2 example:
 - ullet Treatment $A \in \{a_0, a_1, a_2\}$ and Treatment $B \in \{b_0, b_1, b_2\}$
 - Regression model with the baseline condition (a_0, b_0) :

$$\mathbb{E}(Y \mid A, B) = 1 + a_1^* + a_2^* + b_2^* + a_1^* b_2^* + 2a_2^* b_2^* + 3a_2^* b_1^*$$

- Interaction effect for (a_2, b_2) > Interaction effect for (a_1, b_2)
- Another equivalent model with the baseline condition (a_0, b_1) :

$$\mathbb{E}(Y \mid A, B) = 1 + a_1^* + 4a_2^* + b_2^* + a_1^* b_2^* - a_2^* b_2^* - 3a_2^* b_0^*$$

- Interaction effect for (a_2, b_2) < Interaction effect for (a_1, b_2)
- Interaction effect for (a_2, b_1) is zero under the second model
- All interaction effects with at least one baseline value are zero

The Contributions of the Paper

- Standard treatment interaction effects suffer from the lack of order and interval invariance to the choice of baseline condition
- Propose the marginal treatment interaction effect that is invariant
- Derive the identification condition and estimation strategy for this new quantity
- Generalize these results to the K-way causal interaction
- Illustrate the methods with the immigration survey experiment

Two-way Causal Interaction

• Two factorial treatments:

$$A \in \mathcal{A} = \{a_0, a_1, \dots, a_{D_A - 1}\}$$

 $B \in \mathcal{B} = \{b_0, b_1, \dots, b_{D_B - 1}\}$

- Assumption: Full factorial design
 - Randomization of treatment assignment

$$\{Y(a_{\ell},b_m)\}_{a_{\ell}\in\mathcal{A},b_m\in\mathcal{B}}$$
 $\perp \!\!\! \perp$ $\{A,B\}$

Non-zero probability for all treatment combination

$$\Pr(A = a_{\ell}, B = b_m) > 0 \text{ for all } a_{\ell} \in \mathcal{A} \text{ and } b_m \in \mathcal{B}$$

- Fractional factorial design not allowed
 - Use a small non-zero assignment probability
 - Pocus on a subsample
 - Combine treatments

Non-Interaction Effects of Interest

- Average Treatment Combination Effect (ATCE):
 - Average effect of treatment combination $(A, B) = (a_{\ell}, b_m)$ relative to the baseline condition $(A, B) = (a_0, b_0)$

$$\tau(a_{\ell}, b_m; a_0, b_0) \equiv \mathbb{E}\{Y(a_{\ell}, b_m) - Y(a_0, b_0)\}$$

- Which treatment combination is most efficacious?
- Average Marginal Treatment Effect (AMTE; Hainmueller et al. 2014):
 - Average effect of treatment $A = a_{\ell}$ relative to the baseline condition $A = a_0$ averaging over the other treatment B

$$\psi(a_{\ell},a_0) \equiv \int_{\mathcal{B}} \mathbb{E}\{Y(a_{\ell},B)-Y(a_0,B)\}dF(B)$$

• Which treatment is effective on average?

The Conventional Approach to Causal Interaction

Average Treatment Interaction Effect (ATIE):

$$\xi(a_{\ell},b_{m};a_{0},b_{0}) \equiv \mathbb{E}\{Y(a_{\ell},b_{m})-Y(a_{0},b_{m})-Y(a_{\ell},b_{0})+Y(a_{0},b_{0})\}$$

Conditional effect interpretation:

$$\underbrace{\mathbb{E}\{Y(a_{\ell},b_m)-Y(a_0,b_m)\}}_{\text{Effect of }A=a_{\ell}\text{ when }B=b_m}-\underbrace{\mathbb{E}\{Y(a_{\ell},b_0)-Y(a_0,b_0)\}}_{\text{Effect of }A=a_{\ell}\text{ when }B=b_0}$$

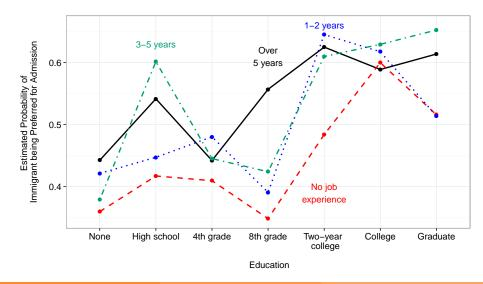
Interactive effect interpretation:

$$\underbrace{\tau(a_{\ell},b_{m};a_{0},b_{0})}_{\text{ATCE}} - \underbrace{\mathbb{E}\{Y(a_{\ell},b_{0})-Y(a_{0},b_{0})\}}_{\text{Effect of }A=a_{\ell} \text{ when }B=b_{0}} - \underbrace{\mathbb{E}\{Y(a_{0},b_{m})-Y(a_{0},b_{0})\}}_{\text{Effect of }B=b_{m} \text{ when }A=a_{0}}$$

• Estimation: Linear regression with interaction terms

Ineffectiveness of Interaction Plot in High Dimension

Problem: it does not plot interaction effects themselves



Estimated Average Treatment Interaction Effect (ATIE)

		Education								
Job	Job experience		8th	High	Two-year	College	Graduate			
experienc			grade	school	college					
None	0	0	0	0	0	0	0			
	(baseline)									
1–2 years	0	0.009	-0.019	-0.032	0.100	-0.044	-0.064			
		(0.063)	(0.063)	(0.063)	(0.064)	(0.064)	(0.063)			
3–5 years	0	0.016	0.056	0.165	0.107	0.010	0.117			
		(0.063)	(0.064)	(0.064)	(0.064)	(0.065)	(0.063)			
> 5 years	0	-0.050	0.126	0.042	0.058	-0.094	0.015			
		(0.064)	(0.064)	(0.063)	(0.064)	(0.064)	(0.064)			

The Effects of Changing the Baseline Condition

	Education								
Job	None	4th	8th	High	Two-year	College	Graduate		
experience	None	grade	grade	school	college	College	Graduate		
None	0.015	0.065	-0.111	-0.027	-0.043	0.109	0		
None	(0.064)	(0.062)	(0.064)	(0.061)	(0.063)	(0.063)			
1 2	0.078	0.138	-0.066	0.006	0.120	0.129	0		
1–2 years	(0.064)	(0.062)	(0.062)	(0.061)	(0.062)	(0.062)			
2 E 1/02/0	-0.102	-0.036	-0.172	0.021	-0.054	0.002	0		
3–5 years	(0.062)	(0.062)	(0.063)	(0.062)	(0.061)	(0.062)			
> E voors	0	0	0	0	0	0	0		
> 5 years	(baseline						(baseline)		

Lack of Invariance to the Baseline Condition

- Comparison between two ATIEs should not be affected by the choice of baseline conditions
- We prove that the ATIEs are neither interval or order invariant
- Interval invariance:

$$\xi(a_{\ell}, b_{m}; a_{0}, b_{0}) - \xi(a_{\ell'}, b_{m'}; a_{0}, b_{0})$$

$$= \xi(a_{\ell}, b_{m}; a_{\tilde{\ell}}, b_{\tilde{m}}) - \xi(a_{\ell'}, b_{m'}; a_{\tilde{\ell}}, b_{\tilde{m}}),$$

Order invariance:

$$\xi(a_{\ell}, b_{m}; a_{0}, b_{0}) \geq \xi(a_{\ell'}, b_{m'}; a_{0}, b_{0})$$

$$\iff \xi(a_{\ell}, b_{m}; a_{\tilde{\ell}}, b_{\tilde{m}}) \geq \xi(a_{\ell'}, b_{m'}; a_{\tilde{\ell}}, b_{\tilde{m}}).$$

The New Causal Interaction Effect

Average Marginal Treatment Interaction Effect (AMTIE):

$$\equiv \underbrace{\tau(a_{\ell}, b_m; a_0, b_0)}_{\text{ATCE of } (A, B) = (a_{\ell}, b_m)} - \underbrace{\psi(a_{\ell}, a_0)}_{\text{AMTE of } A = a_{\ell}} - \underbrace{\psi(b_m, b_0)}_{\text{AMTE of } B = b_n}$$

- Interactive effect interpretation: additional effect induced by $A=a_\ell$ and $B=b_m$ together beyond the separate effect of $A=a_\ell$ and that of $B=b_m$
- We prove that the AMTIEs are both interval and order invariant
- The AMTIEs do depend on the distribution of treatment assignment
 - specified by one's experimental design
 - 2 motivated by the target population

The Relationships between the ATIE and the AMTIE

• The AMTIE is a linear function of the ATIEs:

$$\pi(a_{\ell}, b_{m}; a_{0}, b_{0}) = \xi(a_{\ell}, b_{m}; a_{0}, b_{0}) - \sum_{a \in \mathcal{A}} \Pr(A_{i} = a) \xi(a, b_{m}; a_{0}, b_{0})$$
$$- \sum_{b \in \mathcal{B}} \Pr(B_{i} = b) \xi(a_{\ell}, b; a_{0}, b_{0})$$

The AMTIE is a linear function of the ATIEs:

$$\xi(a_{\ell},b_m;a_0,b_0) = \pi(a_{\ell},b_m;a_0,b_0) - \pi(a_{\ell},b_0;a_0,b_0) - \pi(a_0,b_m;a_0,b_0)$$

- Absence of causal interaction:
 All of the AMTIEs are zero if and only if all of the ATIEs are zero
- The AMTIEs can be estimated by first estimating the ATIEs

Higher-order Causal Interaction

- *J* factorial treatments: $\mathbf{T} = (T_1, \dots, T_J)$
- Assumptions:
 - Full factorial design

$$Y(t)$$
 \perp T and $Pr(T = t) > 0$ for all t

Independent treatment assignment

$$T_j \perp \perp \mathbf{T}_{-j}$$
 for all j

- Assumption 2 is not necessary for identification but considerably simplifies estimation
- ullet We are interested in the K-way interaction where $K \leq J$
- We extend all the results for the 2-way interaction to this general case

Difficulty of Interpreting the Higher-order ATIE

ullet Generalize the 2-way ATIE by marginalizing the other treatments $\underline{\mathbf{T}}^{1:2}$

$$\xi_{1:2}(t_1, t_2; t_{01}, t_{02}) \equiv \int \mathbb{E} \left\{ Y(t_1, t_2, \underline{\mathbf{T}}^{1:2}) - Y(t_{01}, t_2, \underline{\mathbf{T}}^{1:2}) - Y(t_{01}, t_{02}, \underline{\mathbf{T}}^{1:2}) \right\} dF(\underline{\mathbf{T}}^{1:2})$$

In the literature, the 3-way ATIE is defined as

$$\equiv \underbrace{\xi_{1:3}(t_1,t_2,t_3;t_{01},t_{02},t_{03})}_{\text{2-way ATIE when } T_3=t_3} - \underbrace{\xi_{1:2}(t_1,t_2;t_{01},t_{02}\mid T_3=t_{03})}_{\text{2-way ATIE when } T_3=t_{03}}$$

- Higher-order ATIEs are similarly defined sequentially
- This representation is based on the conditional effect interpretation
- Problem: the conditional effect of conditional effects

Interactive Interpretation of the Higher-order ATIE

- We show that the higher-order ATIE also has an interactive effect interpretation
- Example: 3-way ATIE, $\xi_{1:3}(t_1, t_2, t_3; t_{01}, t_{02}, t_{03})$, equals

$$\underbrace{\tau_{1:3}(t_1,t_2,t_3;t_{01},t_{02},t_{03})}_{\text{ATCE}} \\ - \left\{ \xi_{1:2}(t_1,t_2;t_{01},t_{02} \mid \mathcal{T}_3 = t_{03}) + \xi_{2:3}(t_2,t_3;t_{02},t_{03} \mid \mathcal{T}_1 = t_{01}) \right. \\ \left. + \xi_{1,3}(t_1,t_3;t_{01},t_{03} \mid \mathcal{T}_2 = t_{02}) \right\} \quad \text{sum of 2-way conditional ATIEs} \\ - \left\{ \tau_1(t_1,t_{02},t_{03};t_{01},t_{02},t_{03}) + \tau_2(t_{01},t_2,t_{03};t_{01},t_{02},t_{03}) \right. \\ \left. + \tau_3(t_{01},t_{02},t_3;t_{01},t_{02},t_{03}) \right\} \quad \text{sum of (1-way) ATCEs}$$

- Problems:
 - Lower-order conditional ATIEs rather than lower-order ATIEs are used
 - 2 K-way ATCE \neq sum of all K-way and lower-order ATIEs
 - (We prove) Lack of invariance to the baseline conditions

The K-way Average Marginal Treatment Interaction Effect

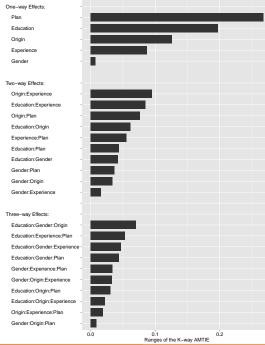
- Definition: the difference between the ATCE and the sum of lower-order AMTIEs
- Interactive effect interpretation
- Example: 3-way AMTIE, $\pi_{1:3}(t_1, t_2, t_3; t_{01}, t_{02}, t_{03})$, equals

$$\underbrace{\tau_{1:3}(t_1,t_2,t_3;t_{01},t_{02},t_{03})}_{\text{ATCE}} \\ -\underbrace{\left\{\pi_{1:2}(t_1,t_2;t_{01},t_{02})+\pi_{2:3}(t_2,t_3;t_{02},t_{03})+\pi_{1,3}(t_1,t_3;t_{01},t_{03})\right\}}_{\text{sum of 2-way AMTIEs}} \\ -\underbrace{\left\{\psi(t_1;t_{01})+\psi(t_2;t_{02})+\psi(t_3;t_{03})\right\}}_{\text{sum of (1-way) AMTEs}}$$

- Properties:
 - K-way ATCE = the sum of all K-way and lower-order AMTIEs
 - 2 Interval and order invariance to the baseline condition
 - 3 Derive the relationships between the AMTIEs and ATIEs for any order

Empirical Analysis of the Immigration Survey Experiment

- 5 factors (gender², education⁷, origin¹⁰, experience⁴, plan⁴)
 - full factorial design assumption
 - computational tractability
- Matched-pair conjoint analysis: randomly choose one profile
- Binary outcome: whether a profile is selected
- Model with one-way, two-way, and three-way interaction terms
- The "p > n" problem: p = 1,575 and n = 1,396
- Curse of dimensionality ⇒ sparcity assumption
- Support vector machine with a lasso constraint (Imai & Ratkovic, 2013)
- 99 non-zero and 1,476 zero coefficients
- Cross-validation for selecting a tuning parameter
- FindIt: Finding heterogeneous treatment effects



- Range of AMTIEs
- Variation within a factor interaction
- Sparcity-of-effects principle
- gender appears to play a significant role in three-way interactions

Philippines:None Philippines:1–2 years Philippines:3–5 years Philippines:Over 5 years

Mexico:None Mexico:1–2 years Mexico:3–5 years Mexico:Over 5 years

China:None China:1-2 years China:3-5 years China:Over 5 years

Germany:None Germany:1–2 years Germany:3–5 years Germany:Over 5 years

France:None France:1-2 years France:3-5 years France:Over 5 years

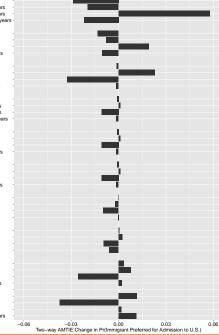
Poland:None Poland:1-2 years Poland:3-5 years Poland:Over 5 years

India:None India:1-2 years India:3-5 years India:Over 5 years

Iraq:None Iraq:1-2 years Iraq:3-5 years Iraq:Over 5 years

Sudan:None Sudan:1-2 years Sudan:3-5 years Sudan:Over 5 years

Somalia:None Somalia:1–2 years Somalia:3–5 years Somalia:Over 5 years



- origin × experience interaction
- Baseline: India, None
- Only relative magnitude matters
- Little interaction for European origin
- Similar pattern for Mexico and Phillipines
- Another similar pattern for China, Sudan, and Somalia

Decomposing the Average Treatment Combination Effect

• Two-way effect example (origin × experience):

$$\underbrace{\frac{\tau(\text{Somalia, 1-2 years; India, None)}}{-3.74}}_{-5.14} + \underbrace{\psi(\text{Somalia; India})}_{-5.12} + \underbrace{\psi(\text{Somalia, 1-2 years; None})}_{-3.72} + \underbrace{\pi(\text{Somalia, 1-2 years; India, None})}_{-3.72}$$

ullet Three-way examples (education imes gender imes origin):

$$\frac{\tau(\texttt{Graduate}, \texttt{Male}, \texttt{India}; \texttt{Graduate}, \texttt{Female}, \texttt{India})}{7.46} = \underbrace{\psi(\texttt{Male}; \texttt{Female})}_{-0.77} + \underbrace{\pi(\texttt{Graduate}, \texttt{Male}; \texttt{Graduate}, \texttt{Female})}_{-0.34} + \underbrace{\pi(\texttt{Male}, \texttt{India}; \texttt{Female}, \texttt{India})}_{1.56} + \underbrace{\pi(\texttt{Graduate}, \texttt{Male}, \texttt{India}; \texttt{Graduate}, \texttt{Female}, \texttt{India})}_{7.01}$$

Concluding Remarks

- Interaction effects play an essential role in causal heterogeneity
 - moderation
 - causal interaction
- Two interpretations of causal interaction
 - conditional effect interpretation (problematic in high dimension)
 - interactive effect interpretation
- Average Marginal Treatment Interaction Effect
 - 1 interactive effect in high-dimension
 - invariant to baseline condition
 - enables effect decomposition
- Estimation challenges in high dimension